
# Maybe Something Beautiful

by F. Isabel Campoy and Theresa Howell Illustrated by Rafael López



978-0-544-35769-3 • HC/ 978-1-328-90406-5 • HC

## About Maybe Something Beautiful

What good can a splash of color do in a community of gray? As Mira and her neighbors discover, more than you might ever imagine! Based on the true story of the Urban Art Trail in San Diego, California, *Maybe Something Beautiful* reveals how art can inspire transformation—and how even the smallest artists can accomplish something big. Pick up a paintbrush and join the celebration!

## About the Guide

The teacher guide has a simple, yet very effective instructional sequence. It is suggested that the teacher read and discuss each page with students. After orchestrating a classroom dialogue using questions provided, students are invited to "Think, Write, and Reflect" in their Response Journals.

After they have responded independently, students engage in a Table Talk with their peers to share their journal entries. Each page also includes a Collaborative Task. This task is designed to foster group engagement, innovation, and collaboration.

### Introduce the Guide

Invite students to preview the illustrations on the cover and inside covers.

Read the authors' and illustrator's name and provide students with information about them.



**F. Isabel Campoy** loves to hide in the characters she invents. She has written more than a hundred books. Visit www.isabelcampoy.com to see her friends, family, and even her baby steps as an artist.



**Theresa Howell** is a children's book author and editor. She loves words, stories, and art. Learn more about her at www.theresahowell.com.



**Rafael López** is an award-winning artist who likes to change the world one painting at a time. And he is indeed doing it! www.rafaellopez.com.

#### SET A PURPOSE FOR READING

This book is about the transformative power of imagination, art, and collaboration.

While reading, we will record our thoughts in our journals and discuss our ideas about what we read with our peers. This book conveys the power of art in our lives. We will begin by looking carefully at the illustrations. We will also focus on the characters, their actions, and interactions with one another.

#### **BEFORE READING**

Maybe Something BEAUTIFUL ENVIEWED AND DECEMBENT News New News News	Strategy: Illustrations as Context Observe the illustrations carefully. What do you notice? What do you think the book will be about? Describe in one or two sentences what you see or notice. Share your thoughts with your partner.
Response Journal	Think, Write, and Reflect
Thinks Writes and Buffard     Name:	The title of the book is <i>Maybe Something Beautiful.</i> The word <i>beautiful</i> means "full of beauty." What is something you consider beautiful? Where do you find beauty?
Kale Sounding Rougel' Sould Sound Reports to Table and Core	<b>Table Talk</b> Share your journal response with peers. Be sure to take turns so that everyone in the group has a chance to share. Ask questions as needed and make comments that contribute to the discussion and link to the remarks of others.

	Key Ideas and Details				
Pages 2-3	Why was Mira's room full of color? Why was her heart full of joy? What in the text acts as evidence that Mira was creative and inspired?				
Every time she saw a blank piece of paper, Mra thought to herself, Mmm, maybe	Craft and St	ructure			
Ad second of this, her now was filled with color and her hard was filled with py:	What does "in the heart of a gray city" mean?				
	Integration	of Knowl	edge		
	What can you tell about Mira and the place where she lived by looking at the illustrations on pages 2–3? Compare and contrast the illustration that shows the inside of Mira's room to the rest of the city.				
Response Journal	Think, Write, and Reflect				
Think: Write and Baffart         Nameihit         Depresent this syncardly Water than they any water about?         Finds this fought: Hambyte         (Hmmbyte)         (Hmmbyte)         "In the baset of the soft"         Water of the soft         Water of the soft         Water of the soft         Water of the soft         Water of the soft of the soft         Water of the soft of the soft         Water of the soft of the so	<ul> <li>Do you ever think to yourself? What are things that you wonder about? Response Journal: Finish this thought: Hmmm maybe</li> <li>Shades of meaning: What other words can be used instead of <i>heart</i> in "the heart of the city"? Why do you think the authors used the word <i>heart</i>?</li> <li><b>Table Talk</b></li> <li>Share your journal response with peers. Be sure to take turns so that everyone in the group has a chance to share. Ask questions as needed and</li> </ul>				
	make comments that contribute to the discussion and link to the remarks of others.				
Collaborative Task	<b>Show you know</b> In table groups, construct a chart to explain the relationship between a drawing, an abstract concept, and a symbol that can represent it.				
	Drawing	Word	What it may symbolize or represent		
		flower	friendship, beauty		
		sun	happiness,		

	Key Ideas and Detail			
<image/>	Key Ideas and Detail         How is Mira able to give to others?         What do Mira's actions tell about her character?         Craft and Structure         What words do the authors use to describe Mr. Henry?         What words do the authors use to describe Ms. López?         Integration of Knowledge         Explain the interaction between Mira and both Mr. Henry and Ms. López.         What do you think Mr. Henry is thinking as he looks at Mira's apple?         How does the way the illustrator uses color on this page contribute to the meaning of the words on this page?			
	meaning of t	ne words on this page?		
Think Write and Beflert	<b>Think, Write, and Reflect: Use appositives to describe people you know.</b> An <i>appositive</i> is a noun or a noun phrase that identifies, describes, or renames another noun. Think of people you know and describe them using an appositive.			
Use appositives to describe people you know         An appositive is a non or a noun phrase the identified, describes or remanes another noun. This of people you know and describe the using an appositive.         Noun       Another way to describe, identify or remane it.         Den Paco,       g, old man that everyone loves         understand       understand         Means Smoothing Reserved: Student Journal Reports to page 4-5	everyone in	Another way to describe, identify or rename it. an old man everyone loves who is so smart ournal response with peers. Be sure to take turn the group has a chance to share. Ask questions a ents that contribute to the discussion and link to	s needed and	
Collaborative Task	<b>Show you know</b> In table groups, construct a chart to explain the relationship between a drawing and a concept or symbol.			
	Drawing Bird Daisy Puppy Crown Moon Apple	What it may symbolize or represent		

	Kay Idaga and Datail			
	Key Ideas and Detail			
Pages 6-7	What effect do Mira's actions have on Mr. Sax and the policeman?			
She gave a songbird to Mr. Sax and a red heart to the policeman	Craft and Structure			
who walked up and down the streets. On her way home, Mira taped a glowing sun				
onto the wall filding in the shadows. Her city was less gray—but not much.	What connections can you make between the illustrations and words the			
	What connections can you make between the illustrations and words the			
	author uses to describe the setting?			
	What made the city less gray?			
	What does the word <i>gray</i> mean?			
	What are some other meanings of the word <i>gray</i> ?			
	Integration of Knowlodge			
	Integration of Knowledge			
	Use the illustrations on page 6 to describe how you think Mr. Say and the			
	Use the illustrations on page 6 to describe how you think Mr. Sax and the			
	policeman feel or think when they receive Mira's drawing.			
<b>Response Journal</b>	Think, Write, and Reflect: Art as a form of expression and as a			
Think Write and Beflect	connection to others			
Create a picture to give away				
Think of someone special in your life, and create a colorful picture to give to dggg. Write them a note to let them know how much you care and appreciate them.	Think of someone special in your life, and create a colorful picture to give to			
then.	them. Write them a note to let them know how much you care and appreciate			
$\mathbf{x}$	them.			
	Table Talk			
	Share your journal response with peers. Be sure to take turns so that			
	everyone in the group has a chance to share. Ask questions as needed and			
	make comments that contribute to the discussion and link to the remarks of			
	others.			
·				
Maybe Something Recetlful: Student Journal Response to pages 6-7				
<b>Collaborative Task</b>	Pantomime: Role play			
	In groups of 4 or 5, use mime to dramatize page 6.			
	Pick someone to play the role of Mira, who gives a drawing to passersby.			
	Other students can play the role of the characters receiving the drawing, and			
	act out (mime) the effect Mira's actions have on them.			
	Students in the audience pair-share to discuss the characters' interactions.			
	Teacher orchestrates a class discussion after each performance.			
	reacher or chestrates a class discussion alter each perior mance.			

	Key Ideas and Detail		
Pages 8-9	What do you think will happen next by looking at the illustrations? Who do you think the man is? What do you think he is thinking?		
The next day. Mira saw a man with a pocket full of plainthrushes. He gazed at the wall.	Craft and Structure		
The bolde if the size. The bolde informs on a separe and peered through them. "Hom" is taud thoughting, "What do you see" if the size it. "What do you see" if the size it. "What do you see" if the size it. "If the man regist.	The authors think the painter has a bouquet of brushes in his pocket. What does a "bouquet of paintbrushes" mean?		
	Integration of Knowledge		
	How does the illustration on pages 8–9 help convey the relationship between Mira and the man? How are Mira and the man alike? How are they different?		
Response Journal	Think, Write, and Reflect: Create and illustrate metaphors with <i>bouquet</i> .		
Think: Weite und Beflaet           Name:	A <i>metaphor</i> compares two unrelated objects or things, as having something similar or something in common, without using like or as. A bouquet of words A wall of A bouquet of pencils A sea of A bouquet of ideas A cloud of		
A houquet of ideas Now create and illustrate your own metaphore: A wall of A sea of A cloud of Maple foresting freestful Student journal Response to pages 8-9	<b>Table Talk</b> Share your journal response with peers. Be sure to take turns so that everyone in the group has a chance to share. Ask questions as needed and make comments that contribute to the discussion and link to the remarks of others.		
Collaborative Task	<b>Shades of meaning</b> Find the words in the text the author used to convey "to look at" (saw, stared, looked, peered, see).		
	Find two or three words that mean almost the same as the following words: Reply Hold		

	Key Ideas and Detail
Pages 10-11	Key lueas allu Detall
ruges to ti	What caused the shadow to scurry?
	What cut though the gloom?
	What was like a rainbow?
Then, just like that, he dipped a brush in the point.	Craft and Structure
BAMI POWI	
Sky blue cut through the gloom.	Interjections are words that show strong emotion.
spreading across the sky.	What do the words "BAM!" and "POW" allude to?
	Integration of Knowledge
	Integration of Knowledge
	Find evidence in the text to support the opinion that the man is battling gloom.
	How is he doing so?
Response Journal	Think, Write, and Reflect: The Power of Creativity
Think Write and Deflect	The man battles gloom with color and paint. He does something creative,
The Power of Creativity The man battles gloom with color and paint. He does something creative that	which brings joy and entertainment to himself and others. What are
brings him joy and entertainment to himself and others. What are things that you do to battle gloomy feelings or boredom? What are things that you can do that bring joy to you and others? Illustrate and explain.	things that you do to battle gloomy feelings or boredom? What are things that
	you can do that bring joy to you and others? Illustrate and write to explain.
	Table Talk
	Share your journal response with peers. Be sure to take turns so that everyone
	in the group has a chance to share. Ask questions as needed and make
	comments that contribute to the discussion and link to the remarks of others.
Migher Something Rescriptive Studient Journal Responses to pages 10-11	
Collaborative Task	Create Similes
	A <i>simile</i> is when you compare one thing to another using the words <i>like</i> or <i>as</i> .
	Usually the comparison is a quality that relates or is associated from one object
	to another. For example, "Mira's smile was like a bright sun in the
	neighborhood."
	The was like a
	The was like a The is as as a
	· · · · · · · · · · · · · · · · · · ·

	Key Ideas and Detail				
Pages 12-13					
	How does the man describe himself?				
"Who are you?" Mira asked. "Tin an eritot," he said. "A muralist.	How does Mira describe herself?				
I paint on wais?" "The avertist too," the told bins.	Why did the man hand Mira a brush?				
"THEN COME ONI"					
	Craft and Structure				
	What does the word <i>muralist</i> mean? What do you think the man meant when he stated, "Then come on!"?				
	Integration of Knowledge				
	Use the illustration of Mira on page 12. What do you think Mira is thinking? Do you think Mira should go with the man? Explain why or why not.				
Response Journal	Think, Write, and Reflect: How would you describe yourself?				
	I am an artist. I love art. I am a I love				
Think Write and Deflect	I feel great when I like to and				
Name:Date:	My favorite is I like to think about				
How would you describe yourself?	and I am but I am not very				
l am alove I feel great when	I would like to become				
I like to and My favorite is	Table Tall				
I like to think about	Table Talk Share your journal response with poors. Be sure to take turns so that				
I ambut I am not very I would like to become a	Share your journal response with peers. Be sure to take turns so that				
because	everyone in the group has a chance to share. Ask questions as needed and make comments that contribute to the discussion and link to the remarks of				
	others.				
Mighe Something Broanfiel: Student Journal Response to pages 12-13					
Collaborative Task	Write a summary of the story up to page 13. Use question words to guide you:				
	Who				
	Did What				
	Where				
	When				
	So				

Key Ideas and Detail								
Pages 14-15	Why do you think Mira decided to paint the wall?							
Here depend it is the lookest color size size.	Craft and	l Stru	cture					
	What word did the author use to describe the color that Mira used? What words did the author use to convey Mira's feelings or emotions? What effect did the color have on the wall?							
Statistical Contract of Contra	Integrati	on of I	Knowled	ge				
	What idea	as do y	ou think t	the authors	are convey	ing about ar	t and color?	
Response Journal	Think, Write, and Reflect							
Think: Write and Daffort Name:Date: If you were Mira, what color would you pick to paint the wall? Why? How would you describe the color? I would choose because	If you were Mira, what color would you have picked to paint the wall? Why? Create a design or illustration using only the color you picked.							
ig the color of Other things in this same color are, and 	<pre>is the color of I would choose because Other things in this same color are:,, and Table Talk Share your journal response with peers. Be sure to take turns so that everyone in the group has a chance to share. Ask questions as needed and make comments that contribute to the discussion and link to the remarks of others.</pre>					and		
Might Southing Receiptic Student Joynal Response to pages 14-13								
Collaborative Task	Design a chart to list all the color names you know. Classify using the primary and secondary colors as categories.							
	Blu	e	Red	Yellow	Green	Orange	Purple	
1								
Collaborative Task	Classify us	ing th	ie primai	ry and seco	ndary colo	ors as categ		

	Key Ideas and Detail
<text></text>	Key Ideas and Detail         What was the man doing?         What was Mira doing?         Who joined them? Who are the others who came?         Craft and Structure         What do the words punch and pizzazz mean?         What do the words salsa, merengue, and bebop mean?         Integration of Knowledge
	What do you know about salsa, merengue, and bebop? How does music help people have fun, work, and play together?
<form></form>	<ul> <li>Think, Write, and Reflect: Joining in</li> <li>Think of a time someone asked if they could join you or a time when you asked someone if you could join them. What was the activity? When and where did this event take place? What do you remember most?</li> <li>Table Talk Share your journal response with peers. Be sure to take turns so that everyone in the group has a chance to share. Ask questions as needed and make comments that contribute to the discussion and link to the remarks of others.</li> </ul>
Collaborative Task	<b>Share a piece of paper</b> Work with a partner to create an illustration or a design. Discuss what you want to illustrate or design. Think of the colors, shapes, and images you want to include. Decide what you are going to do with your work. How will you share it? Where will you keep it?

	Key Ideas and Detail				
<section-header>Pages 18-19Image: page 1Image: page 1<th colspan="5">What are the people doing?         Why does everyone want to join in?         What do you think will happen next?         Craft and Structure         What impact or effect does the word until have?         What is a block party?         Integration of Knowledge         How does music help people enjoy their time together?         How do the illustrations convey the mood of the story?</th></section-header>	What are the people doing?         Why does everyone want to join in?         What do you think will happen next?         Craft and Structure         What impact or effect does the word until have?         What is a block party?         Integration of Knowledge         How does music help people enjoy their time together?         How do the illustrations convey the mood of the story?				
<form></form>	Think, Write, and Reflect: Let the music begin!Draw a picture about a time when you were at an event where people enjoyed music and danced. Who was there? Where did the event take place? What was the occasion? How did you feel?Table Talk Share your journal response with peers. Be sure to take turns so that everyone in the group has a chance to share. Ask clarifying questions as needed and make comments that contribute to the discussion and link to the remarks of others.				
Collaborative Task	People and communities around the world enjoy music and dance.         On page 18, the man is playing a Wood Djembe Drum from West Africa.         What musical instruments do you know? Research musical instruments around the world. Create a chart that depicts an instrument, its name, and where it comes from.         Name of       Picture       Where it comes from         Instrument       Instrument       Instrument				

	Key Ideas and Detail		
Pages 20-21	Why did the music stop? Why did Mira put the brush down? Why did people think they were in trouble? What did the policeman want?		
	Craft and Structure		
	What words or phrases did the policeman use when calling for Mira's attention?		
	Integration of Knowledge		
	What effect did the author's words have on you? What thoughts come to mind when you look at the illustration on page 20? Explain why. Why did the officer clear his throat and pause before talking?		
Response Journal	Think, Write, and Reflect: The music stopped and started again.		
Think: Weeks and Deffaret Name:	Think of a time when you thought you were in trouble or when things seemed as if they were not going to work out. How did you feel? What did you think? What did you do? What happened? <b>Table Talk</b> Share your journal response with peers. Be sure to take turns so that everyone in the group has a chance to share. Ask clarifying questions as needed and make comments that contribute to the discussion and link to the remarks of others.		
Collaborative Task	There are many ways in which we can show that we value and respect each other. Politeness means showing respect. We can use polite words and phrases to show kindness and respect. Create a poster listing the polite greetings, words, or phrases you know and use.		
	The Language of Kindness and Respect		

	Key Ideas and Detail		
<section-header></section-header>	Key Ideas and DetailWhat are Mira and the man doing? What are the people doing? What information or details do the illustrations show that words in the text do not convey?Craft and StructureWhat does the phrase jumped in mean? What does the word joy mean? What other words have a similar meaning to joy?Integration of KnowledgeThe narrator claims that color spread throughout the streets and so did joy. Do you agree or disagree with the narrator's point of view? Explain why.		
<section-header></section-header>	<ul> <li>Think, Write, and Reflect: Color spread throughout the streets, and so did joy.</li> <li>In the story, color brought joy to the streets and the people of the town.</li> <li>Think about your community, your school, and your home.</li> <li>What are things that could bring joy, love, kindness, or peace to these special places?</li> <li>Table Talk</li> <li>Share your journal response with peers. Be sure to take turns so that everyone in the group has a chance to share. Ask questions as needed and make comments that contribute to the discussion and link to the remarks of others.</li> </ul>		
Collaborative Task	List the things you can do to mak	e your environment more pleasing.          Why we think it would make our environment more pleasing	

_	Key Ideas and Detail
<text></text>	What followed Mira and the man like the string of a kite? What else did they paint? How did they decorate the sidewalks? How were people impacted or affected? (p.25) <b>Craft and Structure</b> Find evidence in the text that shows how everyone felt. <b>Integration of Knowledge</b> What details in the illustrations match what the text says?
Response Journal	<ul> <li>Think, Write, and Reflect: Decorate a sidewalk with poetry.</li> <li>What is your favorite poem, saying, or quote?</li> <li>Write it down and illustrate it.</li> <li>Table Talk</li> <li>Share your journal response with peers. Be sure to take turns so that everyone in the group has a chance to share. Ask questions as needed and make comments that contribute to the discussion and link to the remarks of others.</li> </ul>
Collaborative Task	<b>Create Something Beautiful Together: Design a mural.</b> Use a large piece of paper and design a mural. Think about the theme or topic you want the mural to be about. Think about symbols and images you can include. Discuss what message you want your mural to convey.

D 04.05	Key Ideas and Detail
Pages 26-27	What words does the man use to address everyone? Why did everyone sit down? Why did the man's eyes sparkle?
G	Craft and Structure
	How do the authors describe the people's clothes? What does the word <i>splattered</i> mean? What does the man compare a paintbrush to?
	Integration of Knowledge
	The man tells everyone that they are artists. Do you agree? Why or why not?
	<ul> <li>Think, Write, and Reflect: Your paintbrush is a magic wand and so is your pencil!</li> <li>What thoughts inspire you? What words of advice has someone shared with you that you remember? What thoughts bring joy to your heart?</li> <li>Table Talk</li> <li>Share your journal response with peers. Be sure to take turns so that everyone in the group has a chance to share. Ask questions as needed and make comments that contribute to the discussion and link to the remarks of others.</li> </ul>
Collaborative Task	The world is your canvas! Imagine something beautiful for the world.
	Mira and the muralist realized that their neighborhood needed more color and happiness. They worked together to accomplish their goal. Use a newspaper or recall recent news relating to a condition, situation, or problem that exists in the world. As a group, conduct research to find out more information. Create a poster, a brochure, or informational flyer that tells people about the situation and gives ideas about what parents can do, what schools can do, and what students can do.

	Key Ideas and Detail
Pages 28-29	What did Mira do when the man finished painting? What type of bird did Mira draw? Why do you think Mira chose to draw a dove? Craft and Structure A dove is a universal symbol for peace. What other ideas can a bird or dove symbolize or represent? Integration of Knowledge What do you think Mira thought next?
<section-header></section-header>	<ul> <li>Think, Write, and Reflect: Maybe. Just maybe</li> <li>The word <i>maybe</i> has two parts: <i>may</i> and <i>be</i>. This word fills us with hope and possibilities. It prompts us to imagine, innovate, and create. Finish this thought: maybe, just maybe</li> <li>Table Talk</li> <li>Share your journal response with peers. Be sure to take turns so that everyone in the group has a chance to share. Ask questions as needed and make comments that contribute to the discussion and link to the remarks of others.</li> </ul>
Collaborative Task	Create a list of things you can do to improve your community.          What needs to be improved?       How can it be improved?

## **INFORMATIVE TEXT: A Note from the Authors**

Pages 30-31	Key Ideas and Detail
Read and Annotate Text Each question number matches the paragraph.	<ol> <li>Who transformed the neighborhood into a place of beauty?</li> <li>How did Rafael and Candice López bring people in the community together?</li> <li>What different types of improvements took place?</li> <li>What happened as a result of their initial effort?</li> <li>Why have Rafael and Candice been invited to other communities?</li> <li>How does the creative process change our hearts, minds, and community?</li> </ol>
<ul> <li>Annotate text:</li> <li>Star a key idea</li> <li>Underline details</li> <li>Enumerate answers</li> <li>Circle signal words</li> <li>Mark words you do not know</li> <li>Use margins to take notes, ask questions, or note your thoughts as you read and discuss text with peers.</li> </ul>	<ul> <li>Craft and Structure</li> <li>1. Notice the connector words: <i>at one time, instead,</i> and <i>but one day</i>. What type of text structure does each signal?</li> <li>2. What does <i>common goal</i> mean? What was the common goal?</li> <li>3. What words in this paragraph signal the sequence of events?</li> <li>4. List the impact the project had on the neighborhood.</li> <li>5. What does the word <i>commissioned</i> mean?</li> <li>6. The authors describe Candice and Rafael López as quiet leaders. How would you describe Candice and Rafael López?</li> <li>Integration of Knowledge</li> <li>Does this book, its illustrations, and the information it conveys inspire you to think and take action to transform your community? How?</li> <li>Research information online about the Urban Art Trail: www.artprojectfoundation.com/urban-art-trail/index.html</li> </ul>
Response: Note taking	Summarize information from text          Title         Who         Did What         Where         When         Why         How         Outcome
Collaborative Task	What do you want to do       Ideas/Notes         Why is this a good idea?       Who will participate?         How will you get people to participate?       What materials will be needed?         How will you get the materials?       When would you start?         When would you end?       Ideas/Notes

## A Note from the Authors

1. *Maybe Something Beautiful* is based on a true story. At one time, the colorful East Village near downtown San Diego, California, did not have murals on the walls, nor quotes from Gandhi, Martin Luther King, and César Chávez written on the sidewalks. Benches were not the works of art you can see now, and people living in the area were not part of the vibrant community that they are today. Instead, the streets were gray and drab. But one day, a husband-wife-team—he an artist, she a graphic designer and community leader—moved in and transformed their neighborhood into a place of beauty.

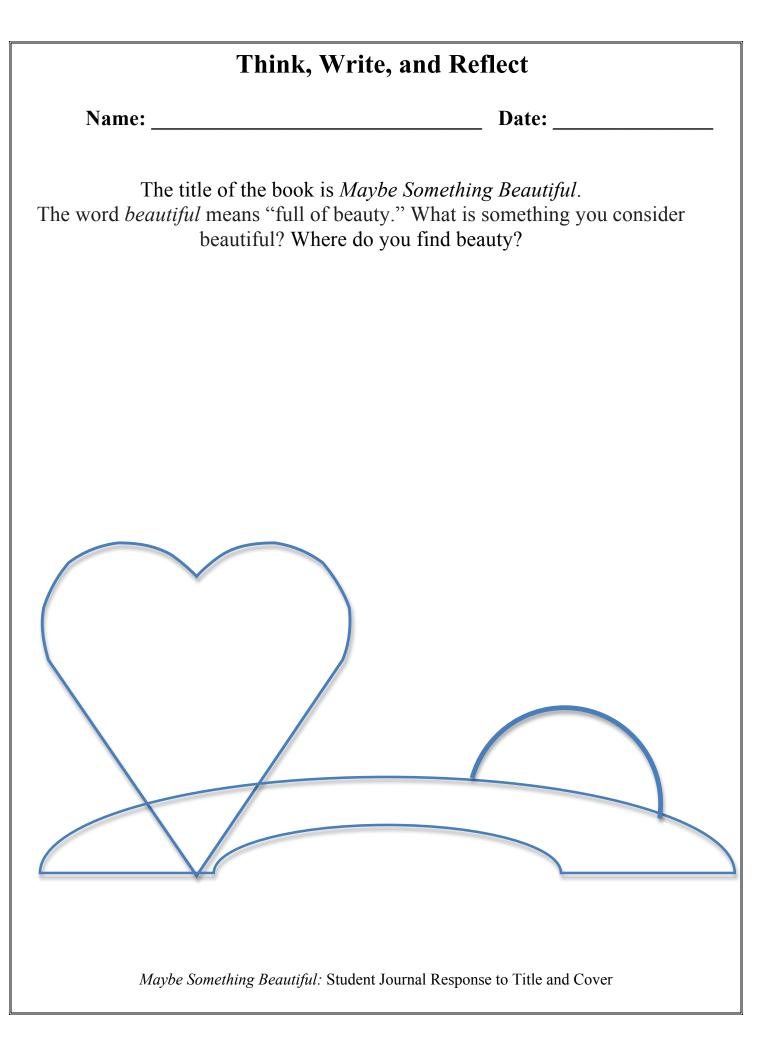
2. Rafael and Candice López designed a plan to bring people together to create art so that their neighborhood could become a better place for all to live. They held meetings in their home to share their idea. Everyone was invited—police officers, graffiti artists, teachers, single parents, children, homeless people, and more. With the help of many, the Urban Art Trail was born, and volunteers of all ages, races, and walks of life committed themselves to a common goal: reviving their community through art.

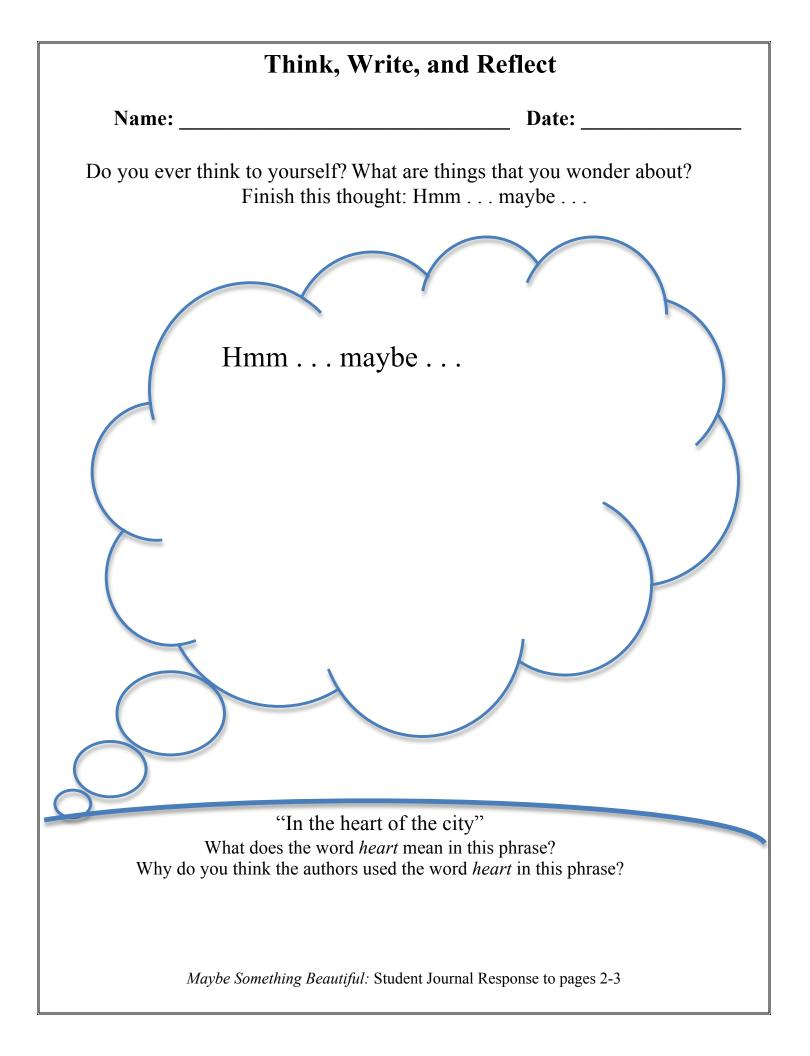
3. First came murals entitled *The Joy of Urban Living* and *The Strength of Women*. Then the community painted utility boxes and benches bright colors. They crafted mosaics around the trees along the streets. Rafael and Candice had noticed that in their neighborhood, people often looked down at the ground as they walked, so they painted poems in calligraphy on the sidewalks. Little by little, the entire neighborhood became a work of art—and an inspiration to those who lived there.

4. The impact of art in the neighborhood grew. Some of the painted benches were auctioned off, and the money provided classes and scholarships for students who had an interest in art. Visitors came to admire; donations big and small came in. And what had once seemed to be an impossible dream became a trademark of San Diego's East Village.

5. The movement prompted by the Urban Art Trail spread far and wide. Communities throughout the United States and as far away as Canada and Australia have commissioned Rafael to bring murals into their neighborhoods, and everyone joins the creative process.

6. *Maybe Something Beautiful*, illustrated by the muralist who inspired it, was written in honor of Rafael and Candice López and all the quiet leaders in our neighborhoods. It is an invitation to transform not only the walls and streets of our cities but also the minds and hearts of communities.





Name: \_\_\_\_\_\_

Date:

## Use appositives to describe people you know

An *appositive* is a noun or a noun phrase that identifies, describes or renames another noun. Think of people you know and describe them using an appositive.

Noun	Another way to describe, identify or rename it.
Don Paco,	an old man that everyone loves


Maybe Something Beautiful: Student Journal Response to pages 4-5

Name: \_\_\_\_\_

Date: \_\_\_\_\_

## Create a picture to give away

Think of someone special in your life, and create a colorful picture to give to them. Write them a note to let them know how much you care and appreciate them.



Name:	

Date: \_\_\_\_\_

A *metaphor* compares two unrelated objects or things, as having something similar or something in common, without using like or as.

Illustrate metaphors with *bouquet* 

A bouquet of words

A bouquet of pencils

A bouquet of ideas

Now create and illustrate your own metaphors:

A sea of \_\_\_\_\_

A cloud of \_\_\_\_\_


Maybe Something Beautiful: Student Journal Response to pages 8-9

Name: \_\_\_\_\_

Date: \_\_\_\_\_

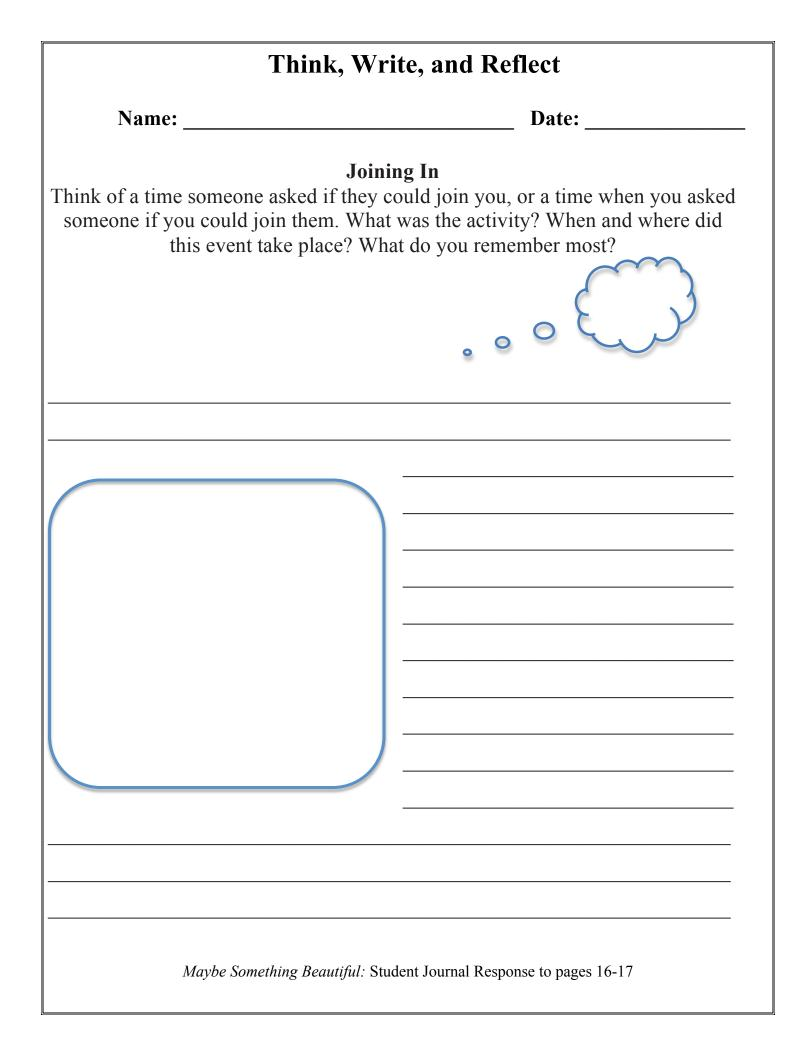
## The Power of Creativity

The man battles gloom with color and paint. He does something creative that brings him joy and entertainment to himself and others. What are things that you do to battle gloomy feelings or boredom? What are things that you can do that bring joy to you and others? Illustrate and explain.

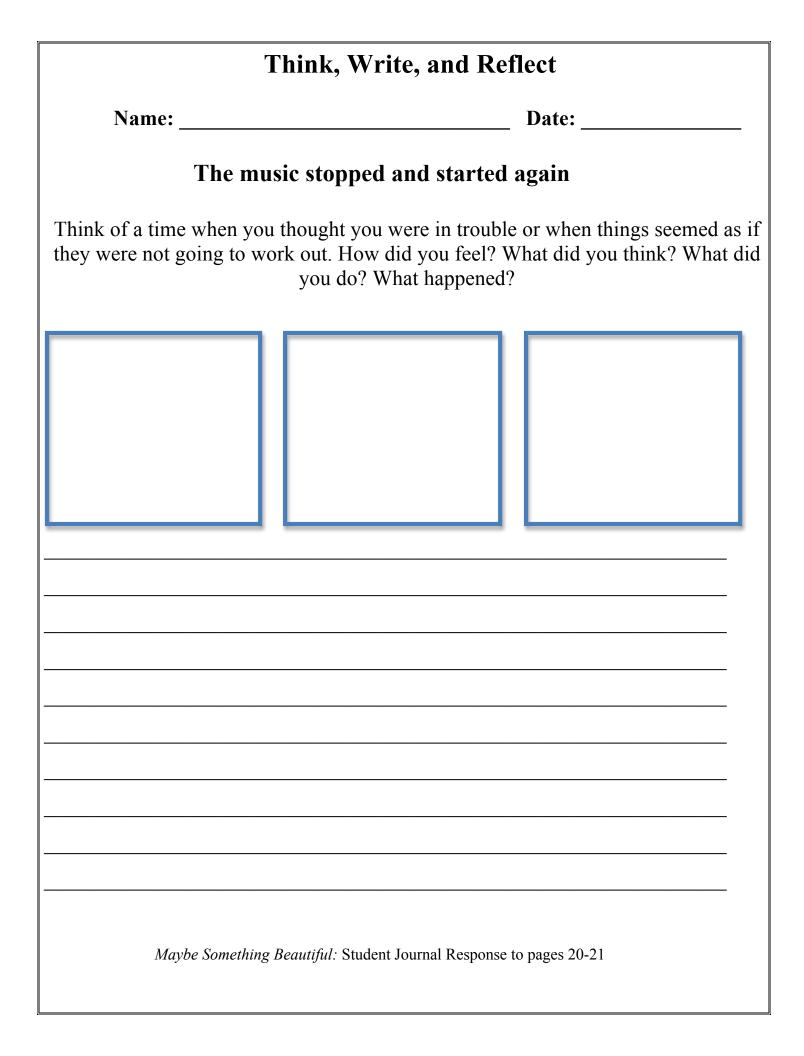


Thi	Think, Write, and Reflect	
Name:	Date:	
Howy	would you describe yourself?	
I am a	I love	
I feel great when		
I like to	and	
My favorite	is	
I like to think about		
and		
I am	but I am not very	
I would like to becom	e a	
Maybe Something Be	eautiful: Student Journal Response to pages 12-13	

Think, Write, and Reflect		
Name:	Date:	
·	a, what color would you pick to paint th ' How would you describe the color?	ne wall?
I would choose	because	
	is the color of	
Other things in this sa	me color are,	
	. and	
I think the color		
I think the color	is	
I think the color	is	
I think the color	is	



Think, Write, and Reflect	
Name:	Date:
Let the mus	sic begin!
Draw a picture about a time when you we music and danced. Who was there? Whe the occasion? How	ere did the event take place? What was

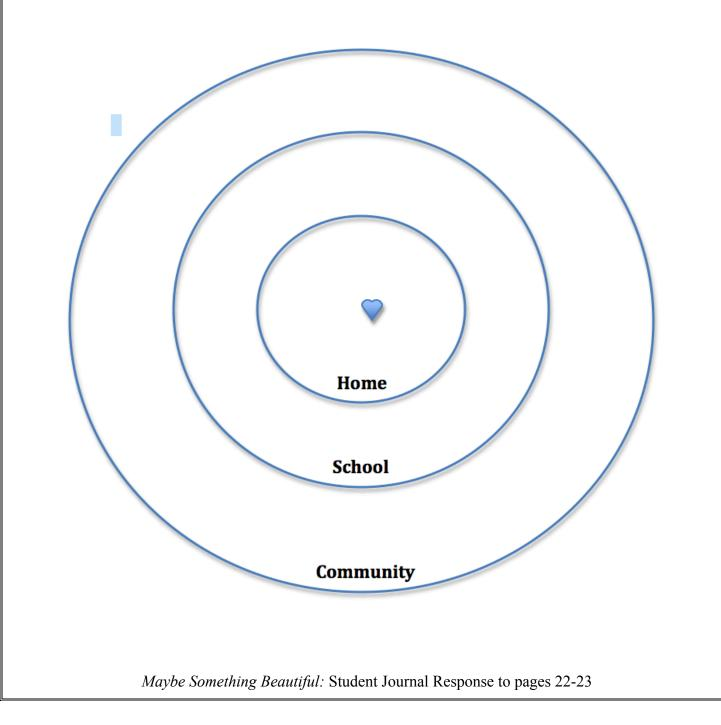


Name: \_\_\_\_\_


Date:

## Color spread throughout the streets, and so did joy.

In the story, color brought joy to the streets and the people of the town. Think about your community, your school and your home. What are things that could bring joy, love, kindness, or peace to these special places?



	Think, Write, and Reflect
Name:	Date:
	Decorate a Sidewalk with Poetry
	What is your favorite poem, saying, or quote? Write it down and illustrate it.
Mavbo	e Something Beautiful: Student Journal Response to pages 24-25



Name: \_\_\_\_\_

Date: \_\_\_\_\_

Maybe. Just maybe . . .

The word *maybe* has two parts: *may* and *be*. This word fills us with hope and possibilities. It prompts us to imagine, innovate, and create.

